# FaithX Sample Registration – We Are Able


### **STEP 1:** Select correct registration categories

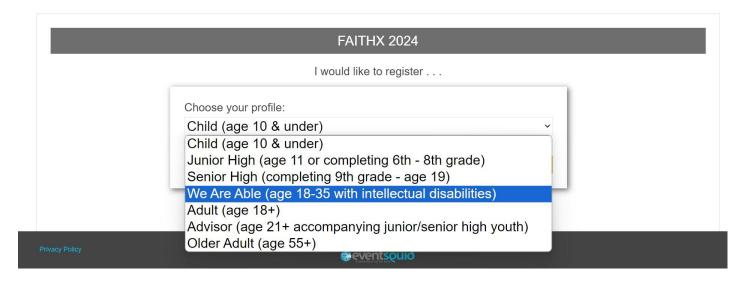
#### **FIRST SELECTION:**

- Self register yourself with your email
- Someone else (yellow) register someone else with your email (like a guardian adding a dependent)
- Someone else (orange) register someone else with their email (like an advisor adding another advisor)

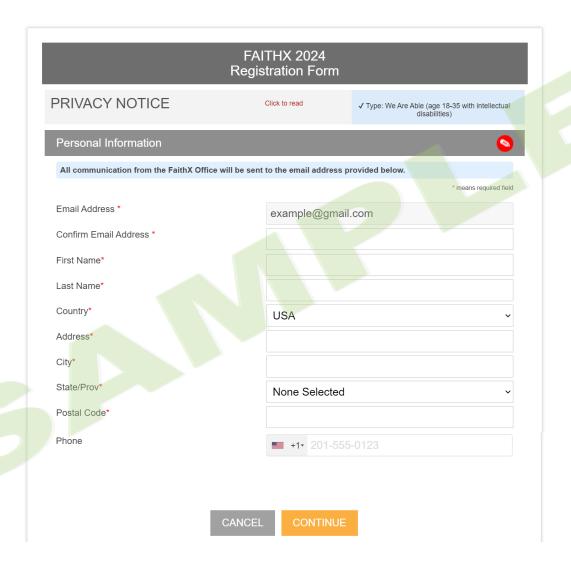
#### **SECOND SELECTION:**

Choose age of registrant

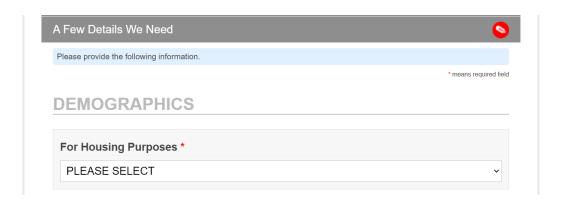




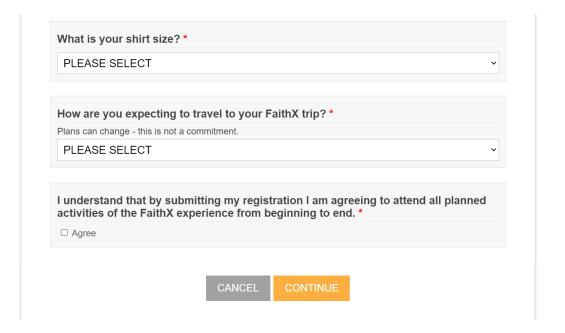
# STEP 2: Enter registrant's contact information



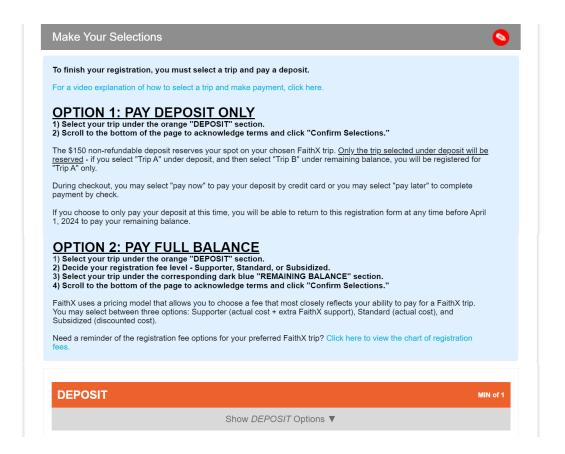
STEP 3: Enter additional registrant information

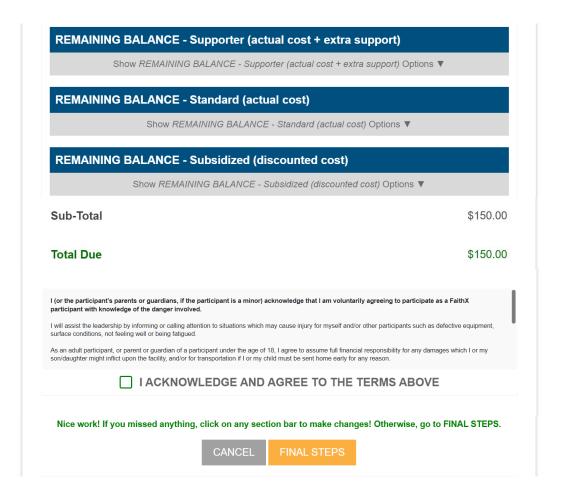


Select a Choice *	
Why do we ask? As a pa	art of the 2007 Annual Conference paper, Separate No More, the Church of the
include all of us. Answer	trying to gain an awareness of our diversity and find ways to better welcome and ing this question helps us do this. Thank you.
PLEASE SELECT	<b>v</b>
PARENT OR	GUARDIAN INFORMATION
Parent or Guardian	Full Name *
Parent or Guardian	Email *
Parent or Guardian	Mobile Phone *
Parent or Guardian	Work Phone
Release of Informa	tion *
As the parent/guardian of	of the previously named registrant (or the person acting on behalf of the
parent/guardian), by che provide personal informa	cking the box below, I certify that the previously named registrant has permission to ation required to register for a FaithX experience.
☐ Agree	
GROUP INFO	RMATION
Are you attending	this FaithX trip alone or with a group? *
O Alone	O With a group
CHURCH INF	ORMATION
Church Code *	
Please use this format: 0 Click here to find your ch	
ENITHY INCO	DMATION
FAITHX INFO	RMATION
Is this your first Fa	•
O Yes	○ No



### STEP 4: Make FaithX trip selection





# STEP 5: Add another registrant and/or complete payment

- Add another registrant to add another registrant to your cart before making payment
- Finish & pay later to pay by check mailed to FaithX Office
- Pay now to pay by credit card

